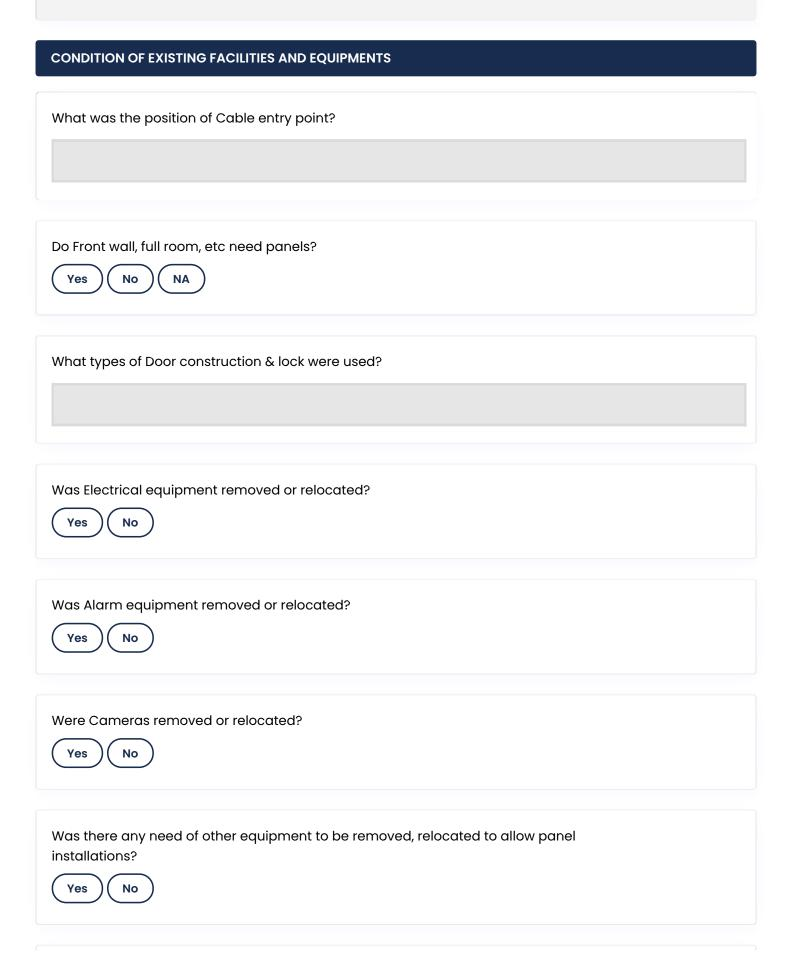
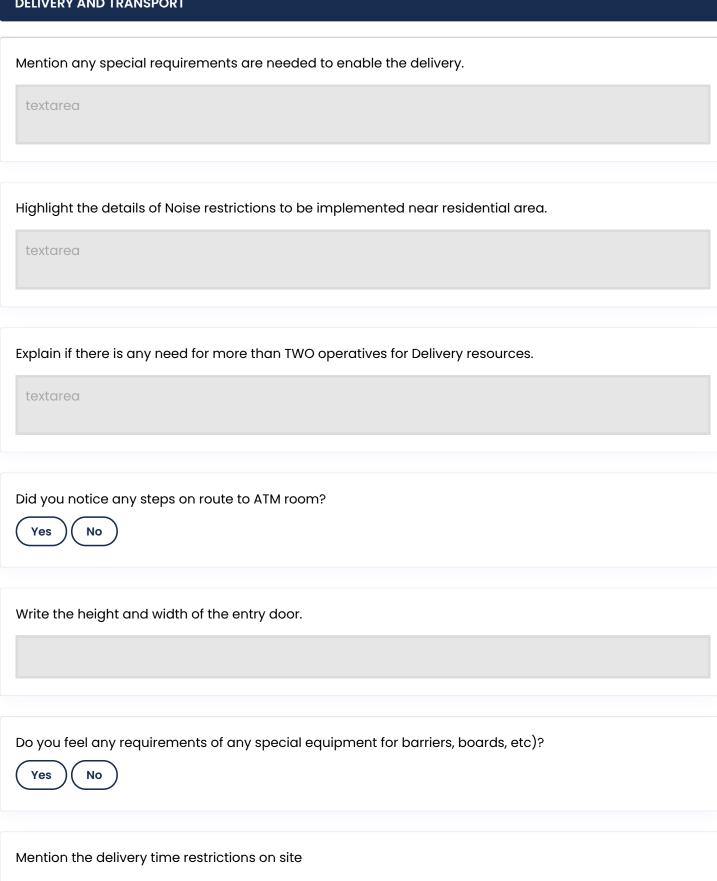
## **ATM Site Checklist**

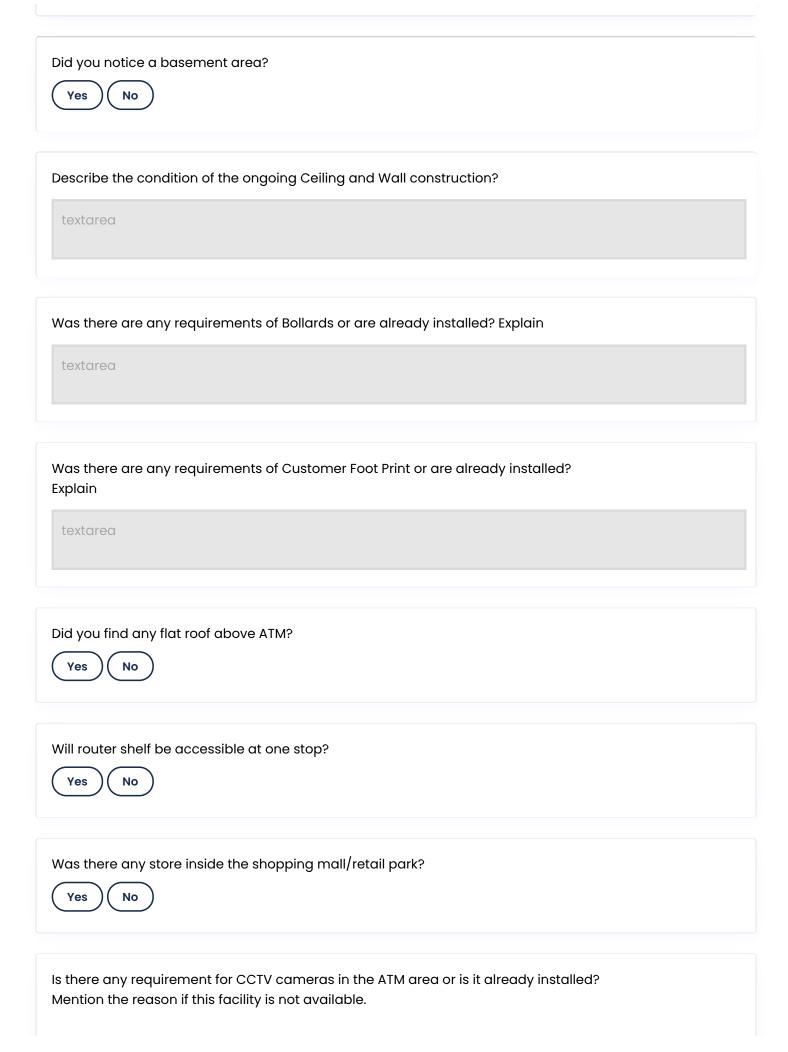
## **Financial Services**



## **DELIVERY AND TRANSPORT**



textarea
Describe the delivery route of the store textarea
PRESENT CONDITION OF THE ATM
Mention the size and type of the ATM model
What is the type of the ATM room?
Mention the Plinth Type and height.
Write the depth of Front Wall
Mention No of skins
Describe the condition of the floor in details.



textarea
Write the location for blue security box.
New ATM exterior/interior image
Mention additional Information if any.
textarea
RENOVATION OF ATM
Mention the type of ATM model and the reason for neck length removal
Describe the present ATM room type in detail.
textarea
Mention the Serial Numbers and position within housing (for removals, replacements, and swap outs survey)
textarea
What is the present situation of the ATM?

Mention the Plinth Type and Height
Write the depth of Front Wall
Mention No of skins
Was the room well maintained and clutter free?  Yes No NA
Describe the condition of the floor in details.
textarea
Mention the equipment that needs to replaced
Describe in detail about the requirement needed for improvements.
textarea
REQUIREMENTS FOR NEW INSTALLATIONS

2017-01-01

Mention the required finish on panels including RAL colours.

Was there any need of distribution board (inclusive of wall mounts)?



Have you requested for a copy of shop front plan while passing by the ATM?



Is there any need of other finishing off works, strips around door, etc?



Is there any need of steel floor at LPS4 room?



## **SCOPE OF DEVELOPMENT**

Is there any requirements of installing glazing?



Was there any requirements of installing lighting above the ATM?



Was there any connection of electrical cabling?

Yes No NA

Were shelving mods moved to other locations?

